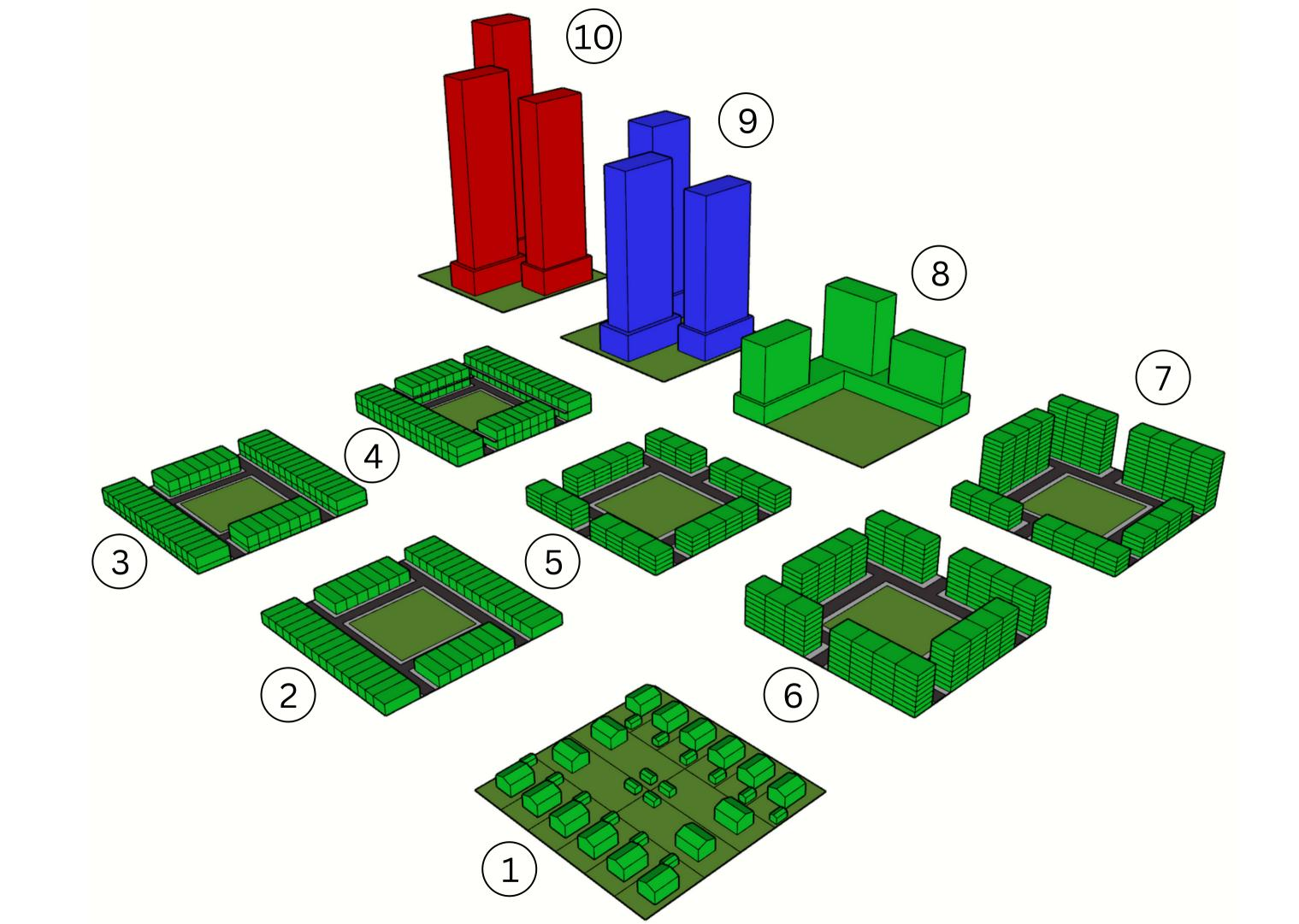
OAKVILLE MIDTOWN GROUP (OMG) PRESENTATION


January 30th Town Hall Meeting






January 30th, 2024

What is a Hectare?



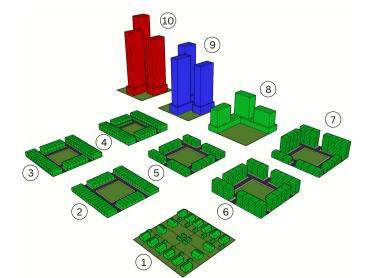


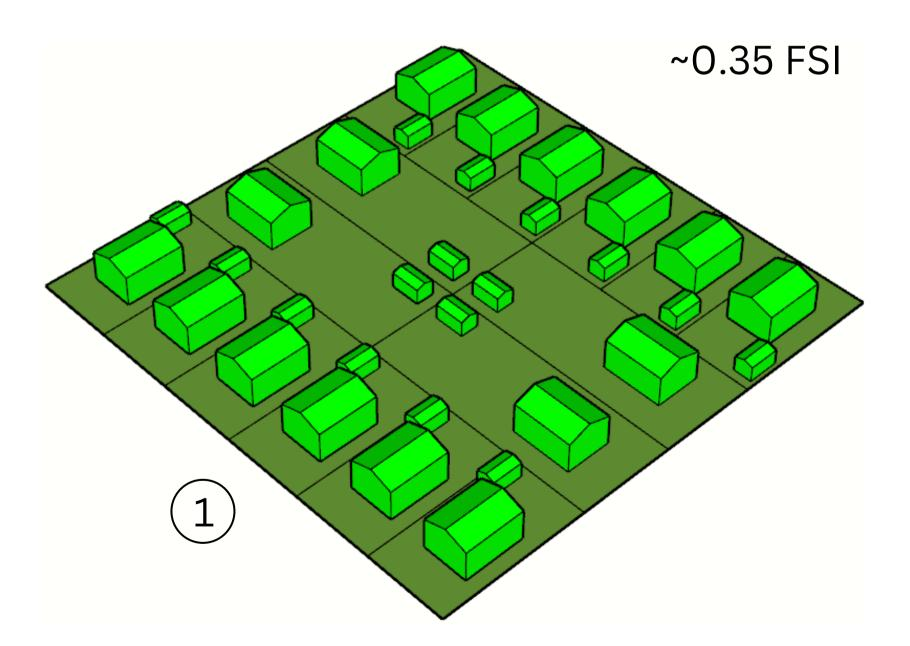
George's Square Oakville

100 m x 100 m ~328 ft x ~328 ft 10,000 sq m.

1) SINGLE FAMILY RESIDENTIAL RL5

Maximum Height (Storeys)	2
Average Size of Unit (sq. ft.)	2400
Number of Bedrooms (Per Unit)	4
Number of Units	16
Number of People (2.9 ppu)	46
Open Space (%)	65
Parking (Per Unit)	2



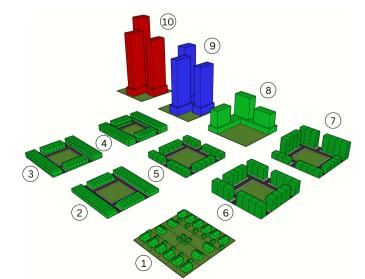


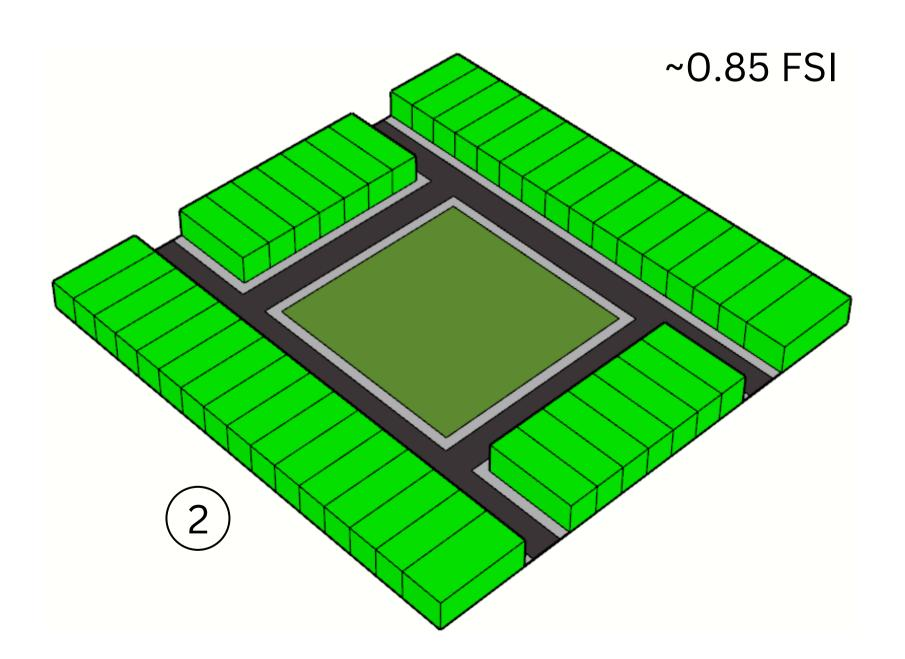
Oakville Midtown Group

January 30th, 2024

2) TWO-STOREY TOWNHOUSES

Maximum Height (Storeys)	2
Average Size of Unit (sq. ft.)	2000
Number of Bedrooms (Per Unit)	3
Number of Units	46
Number of People (2.9 ppu)	133
Open Space (%)	50
Parking (Per Unit)	2

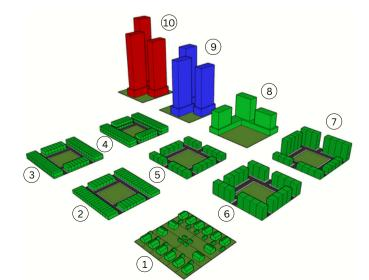


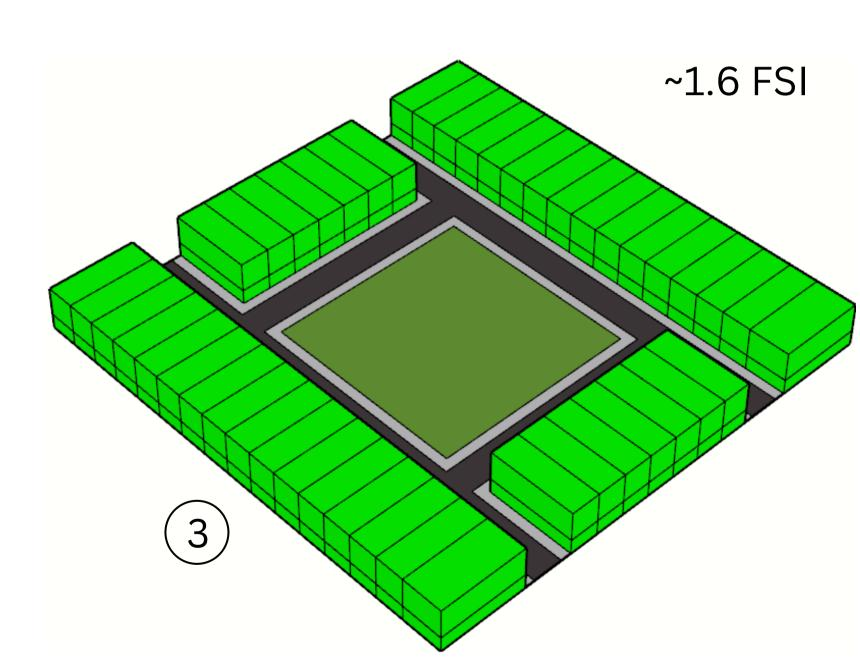


Oakville Midtown Group

3) THREE-STOREY STACK TOWNHOUSES

Maximum Height (Storeys)	3
Average Size of Unit (sq. ft.)	1800
Number of Bedrooms (Per Unit)	2.5
Number of Units	92
Number of People (2.9 ppu)	235
Open Space (%)	50
Underground Parking (Per Unit)	2



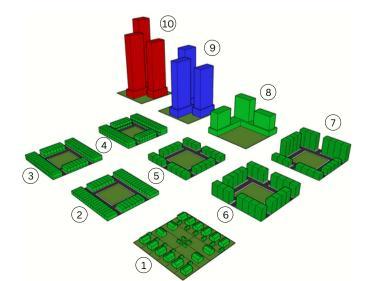


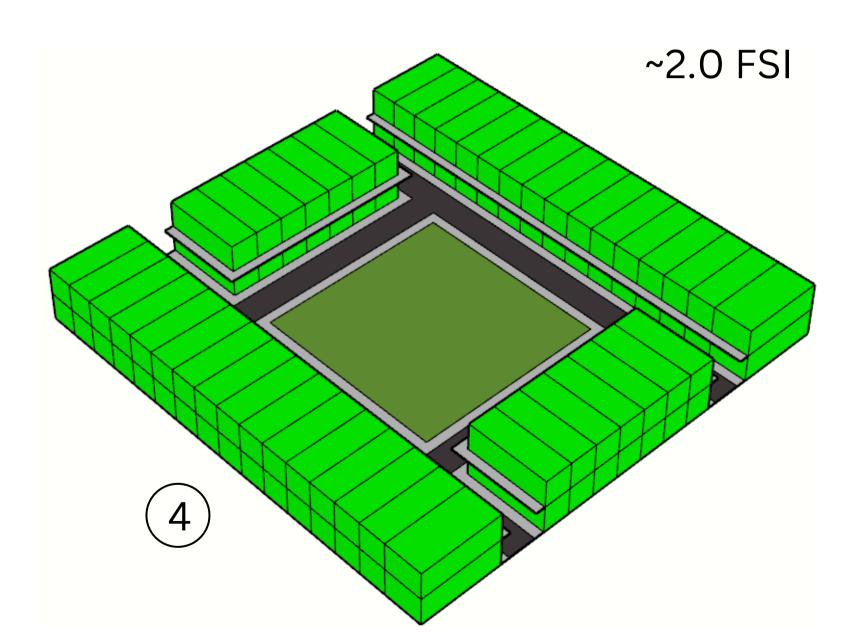
Oakville Midtown Group

January 30th, 2024

4) FOUR-STOREY STACK TOWNHOUSES

Maximum Height (Storeys)	4
Average Size of Unit (sq. ft.)	2400
Number of Bedrooms (Per Unit)	3
Number of Units	92
Number of People (2.9 ppu)	267
Open Space (%)	50
Underground Parking (Per Unit)	2



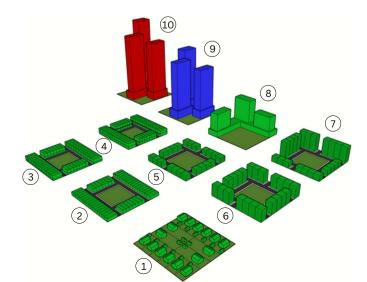


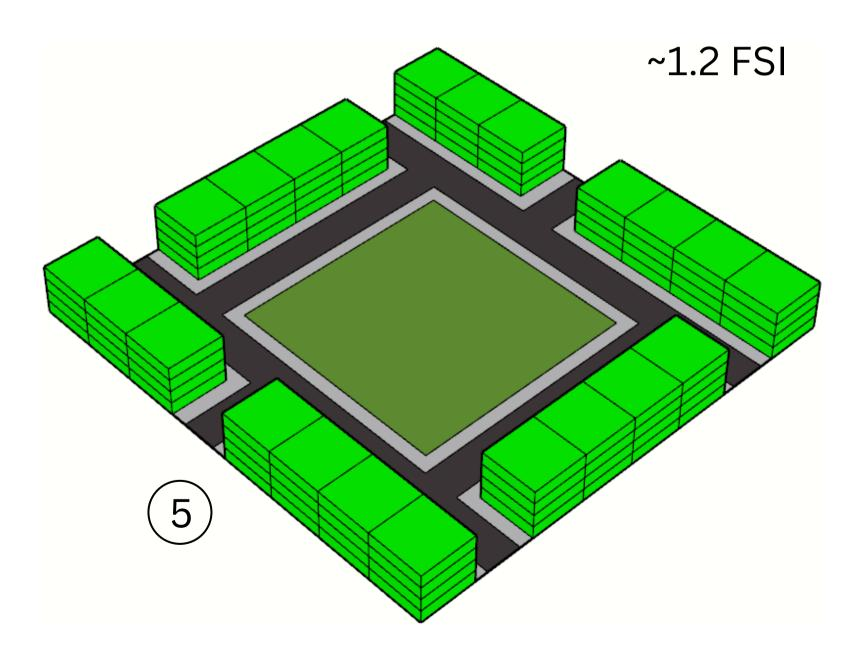
Oakville Midtown Group

January 30th, 2024

5) FOUR-STOREY WALK-UPS

Maximum Height (Storeys)	4
Average Size of Unit (sq. ft.)	1400
Number of Bedrooms (Per Unit)	3
Number of Units	92
Number of People (2.9 ppu)	267
Open Space (%)	70
Underground Parking (Per Unit)	1.5

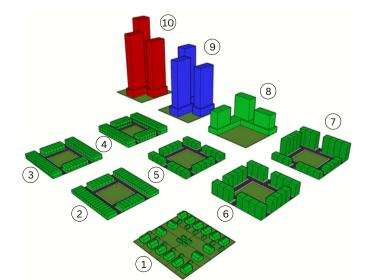


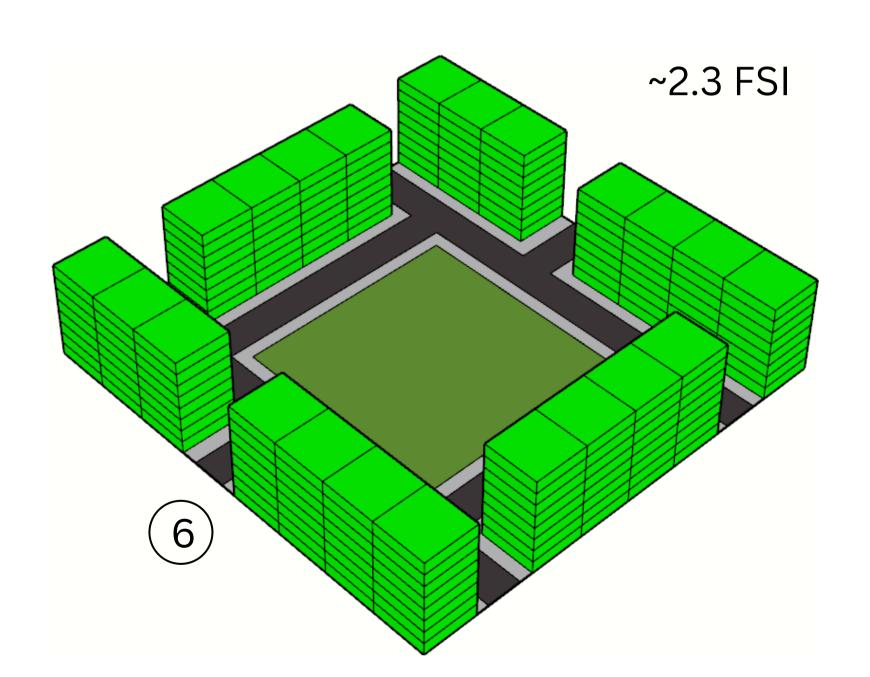


Oakville Midtown Group

6) LOW-RISE APARTMENTS

Maximum Height (Storeys)	8
Average Size of Unit (sq. ft.)	1400
Number of Bedrooms (Per Unit)	3
Number of Units	176
Number of People (2.9 ppu)	510
Open Space (%)	70
Underground Parking (Per Unit)	1.5



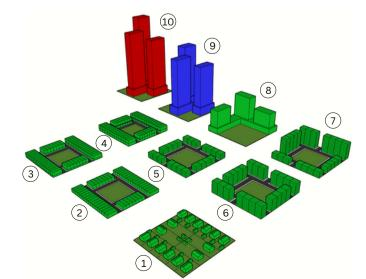


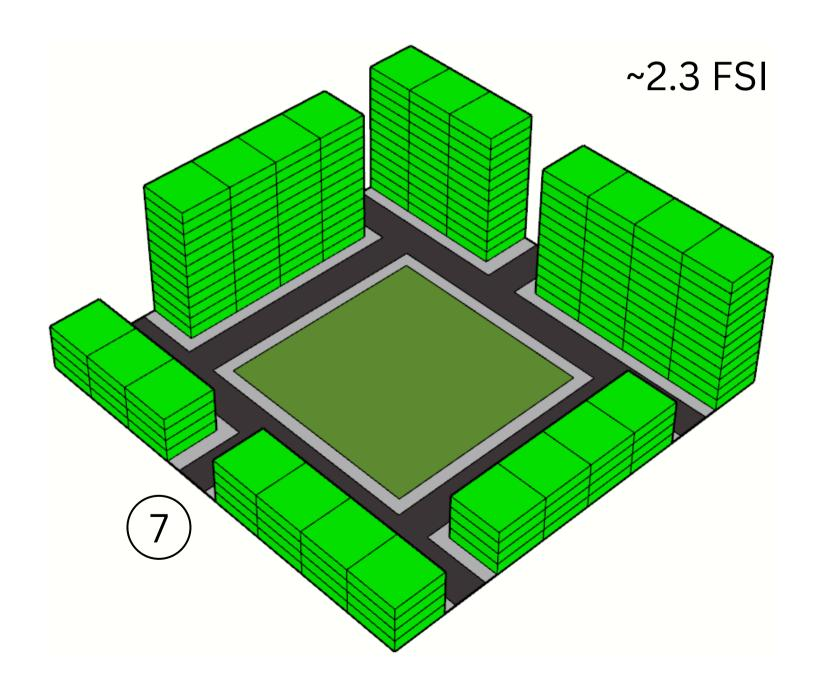
Oakville Midtown Group



7) HIGH-RISE APARTMENTS

Maximum Height (Storeys)	12
Average Size of Unit (sq. ft.)	1400
Number of Bedrooms (Per Unit)	3
Number of Units	176
Number of People (2.9 ppu)	510
Open Space (%)	70
Underground Parking (Per Unit)	1.5



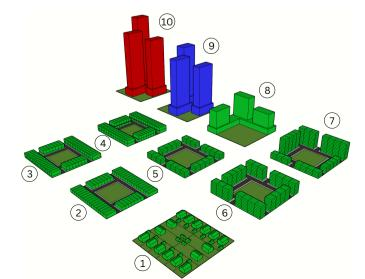


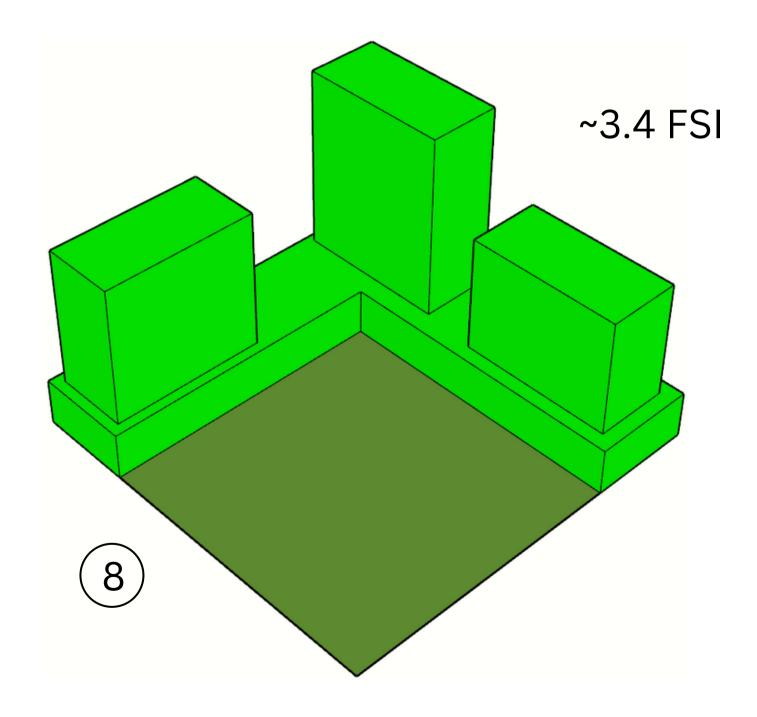
Oakville Midtown Group

January 30th, 2024

8) HIGH-RISE APARTMENTS

Maximum Height (Storeys)	20
Average Size of Unit (sq. ft.)	600
Number of Bedrooms (Per Unit)	1.5
Number of Units	600
Number of People (2.2 ppu)	1320
Open Space (%)	55
Underground Parking (Per Unit)	1.5



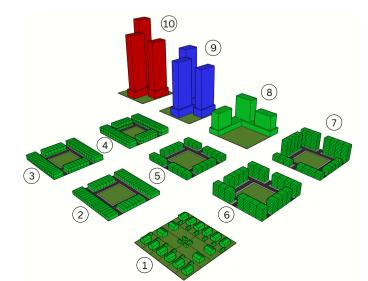



Oakville Midtown Group



9) CONSULTANT PROPOSAL HIGH-RISES

Maximum Height (Storeys)	45
Average Size of Unit (sq. ft.)	600
Number of Bedrooms (Per Unit)	1.5
Number of Units	1440
Number of People (2.2 ppu)	3168
Open Space (%)	55
Underground Parking (Per Unit)	1





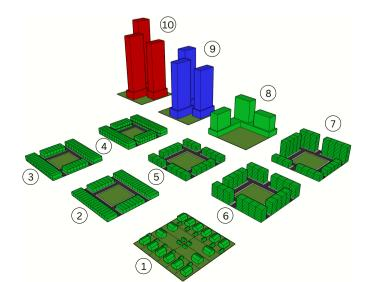
Oakville Midtown Group

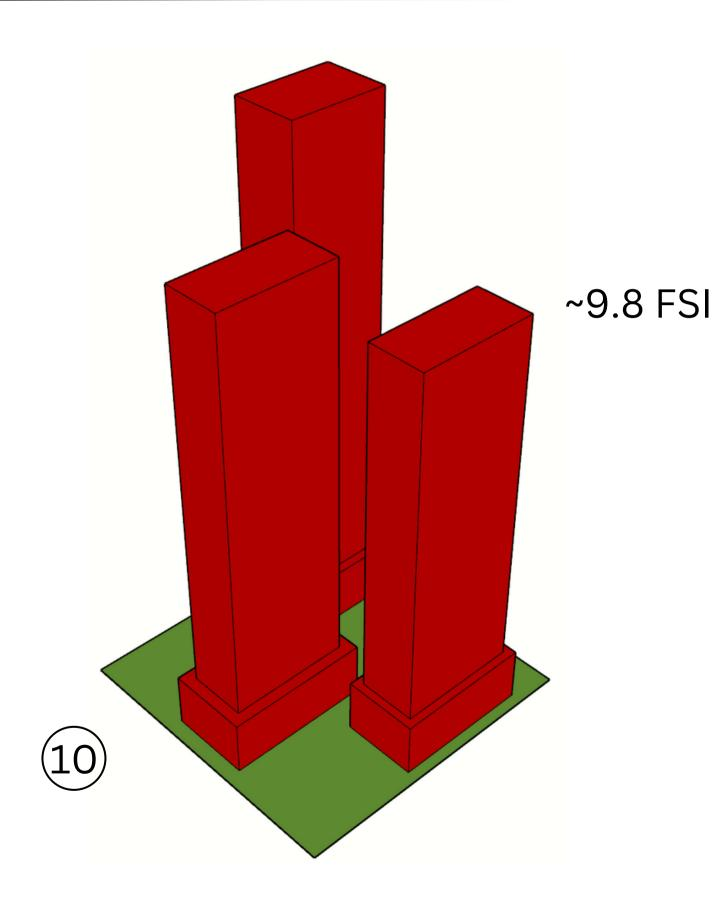
January 30th, 2024

~8.0 FSI

HIGH-RISES BASED ON EXISTING PROPOSAL 10)

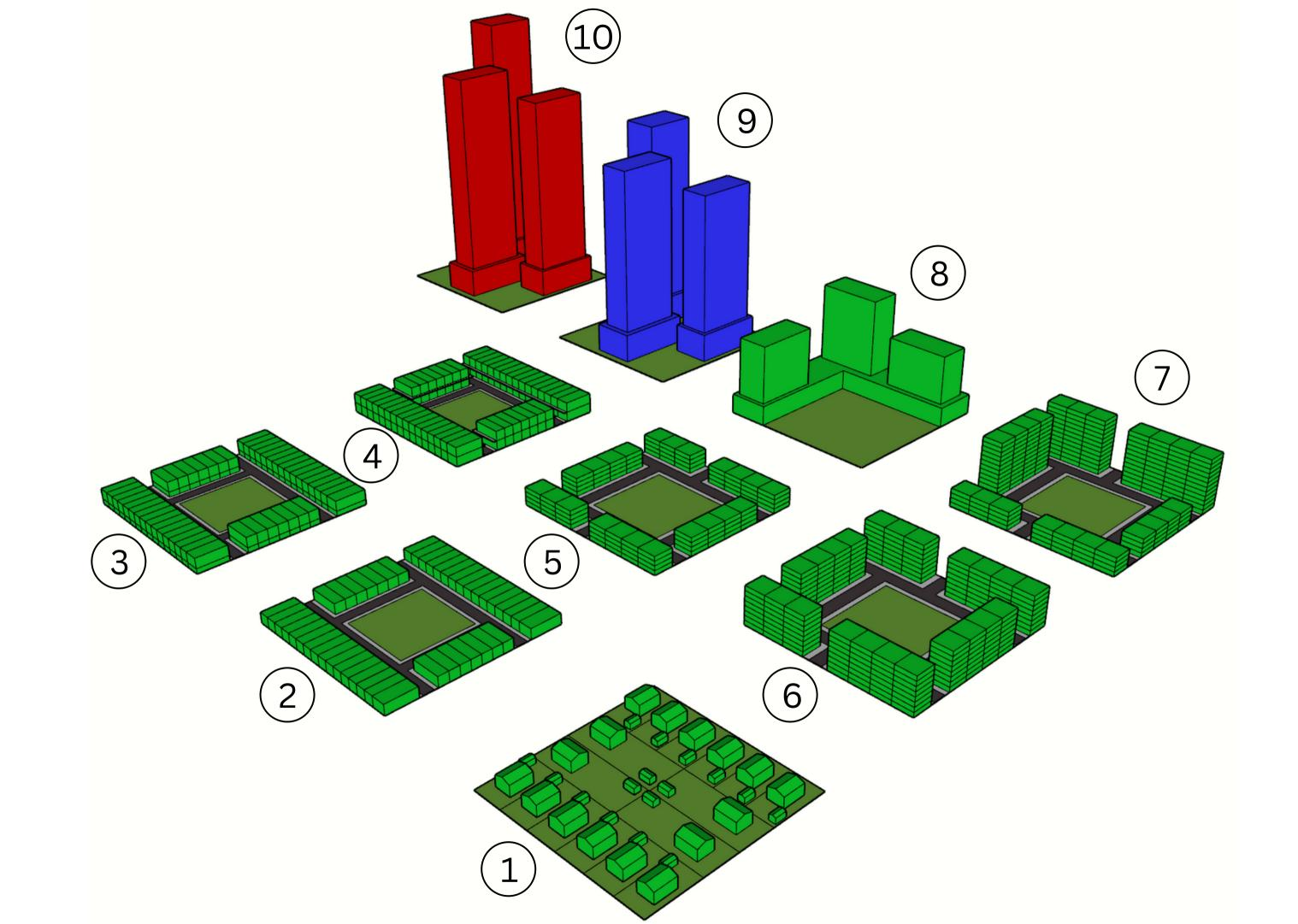
Maximum Height (Storeys)	58
Average Size of Unit (sq. ft.)	600
Number of Bedrooms (Per Unit)	1.5
Number of Units	1748
Number of People (2.2 ppu)	3846
Open Space (%)	35
Underground Parking (Per Unit)	0.5

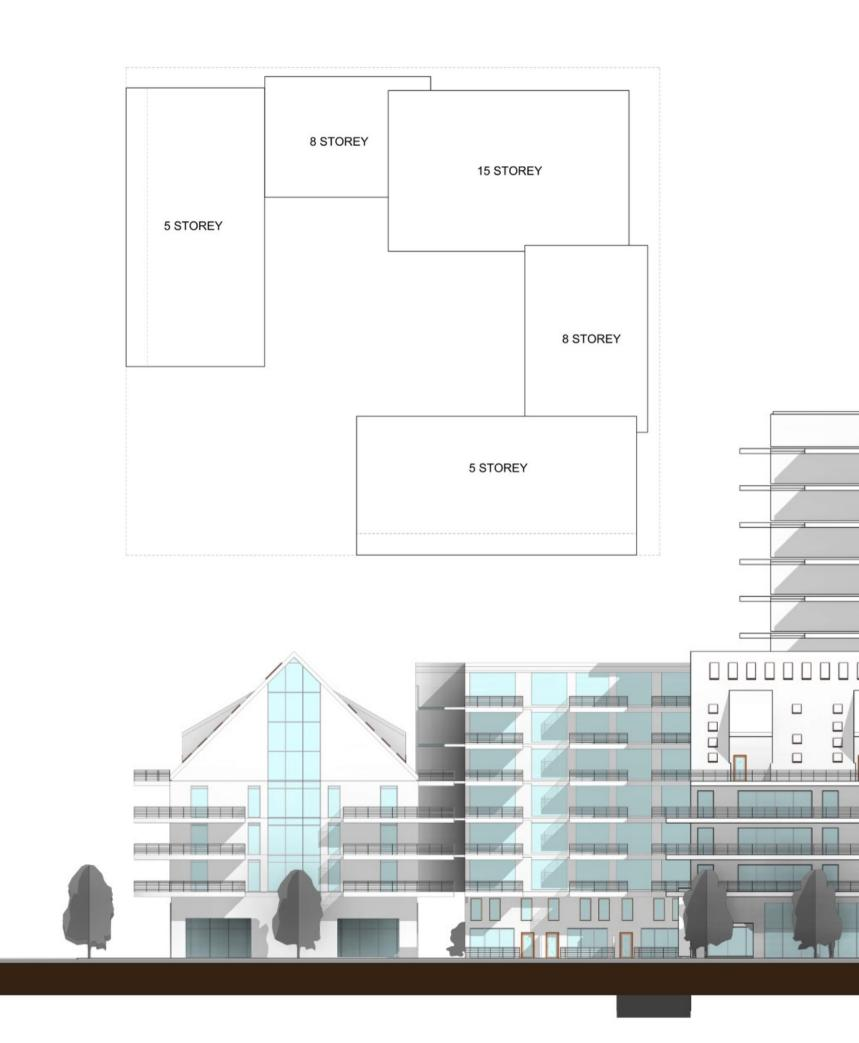







Oakville Midtown Group











Property Ownership	Total Hectares	Developable Hectares
Town of Oakville (Properties)	6.59	2.07
Private/Independently Owned	57	57
МТО	3.29	0.37
Metrolinx	13.45	7.87
Hydro-Corridor	11.24	0
Halton Region	2.03	0
Town of Oakville (Roads, Allowances, etc.)	11.13	0
CN Railway	0.6	0
Estimated Area	105.33	67.31

January 30th, 2024

COMPARISON TO NOSPR AND CURRENT PROPOSAL

	Case 1	Case 2	
Developable Land Area	43 ha.	65 ha.	
Developable Land Area (sq. m)	430,000 sq. m	650,000 sq. m	
Floor Area at 4 FSI	18,520,000 sq. ft	28,000,000 sq. ft	
Number of 1000 sq. ft units	18,520 units	28,000 units	
1.7 people per unit (ppu)	31,484	47,600	
2.2 ppu	40,744	61,600	
2.9 ppu	53,708	81,200	
	-	NGODD	ab
	Proposals:	NOSPR	Current Proposal
	Aroo	1922 ha	105 ha
	Area	2832 ha	105 ha
	Population	55,000 + jobs	60,000 + jobs
	Density	19.4 ppl/ha	571.4 ppl/ha
	Parks	700 ha	12 ha
	Height Limit	30 st.	45 st.
	Elementary Schools	11	2
	High Schools	3	1
	Daycares	23	N/A
	Grocery Stores	6	2
	% Density Types:		
	Low	45%	0%
	Medium	20%	0%
	High	35%	100%



Oakville Midtown Group

January 30th, 2024

al	OMG
	105 ha
	30,000 + jobs
	285.6 ppl/ha
	12 ha
	20 st.
	5
	1
	10
	5
	0%
	40%
	60%



